All data in EUR as of 30/08/2019 unless otherwise stated

SKAGEN Part of Storebrand

Performance Commentary

Global equities traded down slightly and oil briefly entered a bear market. The euro fell below USD 1.10 for the first time since 2017 and emerging market currencies posted the worst August versus the USD in over 20 years. The stock market in Argentina imploded with a 48% crash (measured in USD) on 12 August, the second largest single-day crash of any stock market since 1950. SKAGEN Global outperformed its benchmark index, MSCI AC World. The fund ended the month ahead of its benchmark as measured year-to-date as well as over 1-year and 3-year periods. The fund's top-3 absolute performers were Unilever, Tyson Foods and Home Depot. The US meat producer Tyson Foods gained in the wake of the pig apocalypse in China caused by the African swine fever virus. The fund's bottom-3 absolute performers were Hiscox, JP Morgan and Mayr-Melnhof. We initiated a new position in Baxter International, a global healthcare company specialising in renal care and hospital products. We believe its balance sheet optionality combined with prudent capital allocation is underappreciated and can unlock material shareholder value over the next 3 to 5 years. The fund's portfolio remains attractively valued.

Historical performance (net of fees)

Period	SKAGEN Global A	Benchmark index
Last month	1.4%	-2.0%
Year to date	25.2%	18.1%
Last year	12.0%	5.2%
Last 3 years	10.7%	9.6%
Last 5 years	7.4%	9.4%
Last 10 years	10.7%	11.4%
Since start	13.7%	4.8%

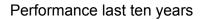
The fund selects undervalued companies from around the world, including emerging markets, with attractive risk-reward for long-term investors.

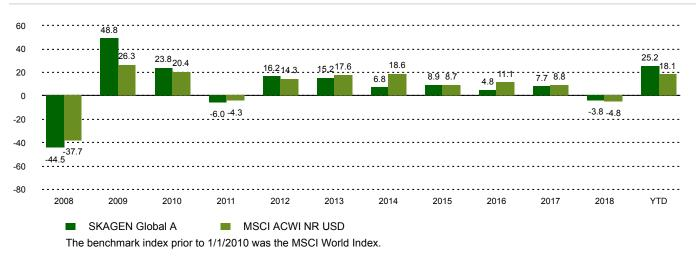
The objective is to provide the best possible risk adjusted return.

The fund is suitable for those with at least a five year investment horizon.

Fund Facts

Туре	Equity
Domicile	Norway
Launch date	07.08.1997
Morningstar category	Global Large-Cap Blend Equity
ISIN	NO0008004009
NAV	207.04 EUR
Fixed management fee	1.00%
Total expense ratio (2018)	1.07%
Benchmark index	MSCI ACWI NR USD
AUM (mill.)	2873.44 EUR
Number of holdings	37
Portfolio manager	Knut Gezelius





Contributors in the month

Largest contributors

Holding	Weight (%)	Contribution (%)		
Unilever NV	4.76	0.51		
Tyson Foods Inc	2.00	0.39		
Home Depot Inc/The	2.76	0.28		
DSV A/S	3.79	0.26		
CME Group Inc	1.80	0.25		
Absolute contribution based on NOK returns at fund level				

Largest detractors

Holding Hiscox Ltd	Weight (%) 4.22	Contribution (%) -0.24
JPMorgan Chase & Co	2.82	-0.06
Mayr Melnhof Karton AG	1.11	-0.05
Adobe Inc	3.11	-0.04
Samsung Electronics Co Ltd	2.00	-0.02

Absolute contribution based on NOK returns at fund leve

Monthly Report SKAGEN Global A

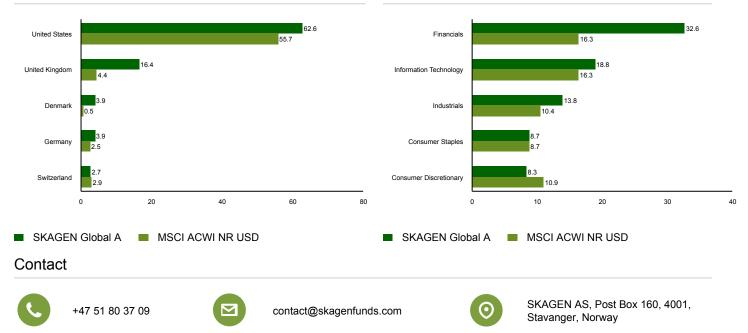
All data in EUR as of 30/08/2019 unless otherwise stated

Top ten investments

Holding	Sector	Country	%
Intercontinental Exchange Inc	Financials	United States	6.0
Microsoft Corp	Information Technology	United States	5.2
Unilever NV	Consumer Staples	United Kingdom	5.0
Beazley PLC	Financials	United Kingdom	4.6
Hiscox Ltd	Financials	United Kingdom	4.1
Marsh & McLennan Cos Inc	Financials	United States	3.9
DSV A/S	Industrials	Denmark	3.9
Accenture PLC	Information Technology	United States	3.7
Mastercard Inc	Information Technology	United States	3.2
Adobe Inc	Information Technology	United States	3.0
Combined weight of top 10 holdings			42.6

Country exposure (top five)

Sector exposure (top five)



Important information

Unless otherwise stated, performance data relates to class A units and is net of fees. AUM data as of the end of the previous month. Except otherwise stated, the source of all information is SKAGEN AS. Historical returns are no guarantee for future returns. Future returns will depend, inter alia, on market developments, the fund manager's skills, the fund's risk profile and subscription and management fees. The return may become negative as a result of negative price developments. You can download more information including subscription/redemption forms, full prospectus, Key Investor Information Documents (KIID), General Commercial Terms, Annual Reports and Monthly Reports from our local websites or our local representatives. Statements reflect the portfolio managers' viewpoint at a given time, and this viewpoint may be changed without notice. This report should not be perceived as an offer or recommendation to buy or sell financial instruments. SKAGEN AS does not assume responsibility for direct or indirect loss or expenses incurred through use or understanding of this report. Employees of SKAGEN AS may be owners of securities issued by companies that are either referred to in this report or are part of a fund's portfolio.